
Perfect in form, function and design.



र्श्

Perfect in form, function and design.





A wide range of products.

Dentaurum's selection of stainless steel expansion screws ranges from standard expansion screws to more complex special expansion screws. Titan hyrax[®] and rematitan[®] expansion screws, the biocompatible alternatives in pure titanium, round off this wide selection.

Perfect in every detail.

Dentaurum's expansion screws achieve wide expansion despite their small size. Built-in stops prevent the screws from coming apart. The screws are guaranteed to open evenly and not reverse inadvertently thanks to the friction on the thread, which has been carefully calculated, and an integrated stop mechanism. High precision manufacture and excellent quality ensure that the screw construction is strong and stable. Additional holes in the body ensure optimal retention in the acrylic.





Dentaurum expansion screws

The right solution for every type of treatment.

Forward thrust double plate system acc. to Schaneng

The flexible system.

hyrax®

Special expansion screw for palatal expansion.

hyrax[®] click

The RPE screw with special feature to prevent unwanted reversing.

Titan hyrax®

The world's first RPE screw in titanium.

Variety

The versatile, multi-functional expansion screw.

Variety click

The special expansion screw with special feature to prevent unwanted reversing.

Standard expansion screws



Expansion screw Mini

Material: Stainless steel

- with cone-shaped expansion screw holder
- skeleton design
- · holes in body of screws for better retention in acrylic
- built-in stops prevent screws from coming apart

With expansion screw key straight, small - standard.

Indication: for transverse expansion and distalization in the mandible or for especially narrow maxillae

Maximum expansion	4 x ¹ / ₄ turn	Directional arrow	REF	Quantity
6.5 mm	= 0.7 mm	Plastic, white	600-300-10	1 piece
6.5 mm	= 0.7 mm	Plastic, white	600-300-30	10 pieces
6.5 mm	= 0.7 mm	Plastic, white	600-300-60	100 pieces

Œ







Expansion screw Mini

Material: Stainless steel

- with wide expansion screw holder
- skeleton design
- · holes in body of screws for better retention in acrylic
- built-in stops prevent screws from coming apart
- With expansion screw key straight, small standard.

Indication: for transverse expansion and distalization in the mandible or for especially narrow maxillae

Maximum expansion	4 x ¹ / ₄ turn	Directional arrow	REF	Quantity
6.5 mm	= 0.7 mm	Plastic, white	600-320-10	1 piece
6.5 mm	= 0.7 mm	Plastic, white	600-320-30	10 pieces
6.5 mm	= 0.7 mm	Plastic, white	600-320-60	100 pieces

Œ





Standard expansion screws

Expansion screw Medium

Material: Stainless steel

- with cone-shaped expansion screw holder
- skeleton design
- · holes in body of screws for better retention in acrylic

• built-in stops prevent screws from coming apart

With expansion screw key straight, small - standard.

Indication: for transverse expansion and distalization in maxilla and mandible

Maximum expansion	4 x ¹ / ₄ turn	Directional arrow	REF	Quantity
7.5 mm	= 0.8 mm	Plastic, neon yellow	600-301-10	1 piece
7.5 mm	= 0.8 mm	Plastic, neon yellow	600-301-30	10 pieces
7.5 mm	= 0.8 mm	Plastic, neon yellow	600-301-60	100 pieces



Œ





Expansion screw Medium

Material: Stainless steel

- with wide expansion screw holder
- skeleton design
- · holes in body of screws for better retention in acrylic
- built-in stops prevent screws from coming apart
- With expansion screw key straight, small standard.

Indication: for transverse expansion and distalization in maxilla and mandible

Maximum expansion	4 x ¹ / ₄ turn	Directional arrow	REF	Quantity
7.5 mm	= 0.8 mm	Plastic, neon yellow	600-321-10	1 piece
7.5 mm	= 0.8 mm	Plastic, neon yellow	600-321-30	10 pieces
7.5 mm	= 0.8 mm	Plastic, neon yellow	600-321-60	100 pieces



Œ

🛥 11 mm 🛥







Standard expansion screws



Expansion screw Maxi

Material: Stainless steel

- with cone-shaped expansion screw holder
- skeleton design
- holes in body of screws for better retention in acrylic
- built-in stops prevent screws from coming apart
- With expansion screw key straight, small standard.

Indication: for transverse expansion in the maxilla

Maximum expansion	4 x ¹ / ₄ turn	Directional arrow	REF	Quantity
7.5 mm	= 0.8 mm	Plastic, neon yellow	600-302-10	1 piece
7.5 mm	= 0.8 mm	Plastic, neon yellow	600-302-30	10 pieces
7.5 mm	= 0.8 mm	Plastic, neon yellow	600-302-60	100 pieces

Œ







Expansion screw Maxi

Material: Stainless steel

- with wide expansion screw holder
- skeleton design
- · holes in body of screws for better retention in acrylic
- built-in stops prevent screws from coming apart

With expansion screw key straight, small - standard.

Indication: for transverse expansion in the maxilla

Maximum expansion	4 x ¹ / ₄ turn	Directional arrow	REF	Quantity
7.5 mm	= 0.8 mm	Plastic, neon yellow	600-322-10	1 piece
7.5 mm	= 0.8 mm	Plastic, neon yellow	600-322-30	10 pieces
7.5 mm	= 0.8 mm	Plastic, neon yellow	600-322-60	100 pieces

Œ







Standard expansion screws

Expansion screw Magnum

Material: Stainless steel

- with cone-shaped expansion screw holder
- skeleton design
- version: extra strong, with larger screw body
- holes in body of screws for better retention in acrylic
- built-in stops prevent screws from coming apart

With expansion screw key straight, small - standard.

Indication: for transverse expansion in the maxilla and bimaxillary functional gnatho-orthopedic appliances

Maximum expansion	4 x ¹ / ₄ turn	Directional arrow	REF	Quantity
11.0 mm	= 0.8 mm	Plastic, neon yellow	600-303-10	1 piece
11.0 mm	= 0.8 mm	Plastic, neon yellow	600-303-30	10 pieces
11.0 mm	= 0.8 mm	Plastic, neon yellow	600-303-60	100 pieces



Œ







rematitan® expansion screw Medium

Material: Titanium

• with **cone-shaped** expansion screw holder

- skeleton design
- holes in body of screws for better retention in acrylic

• built-in stops prevent screws from coming apart

With expansion screw key straight, small - standard.

Indication: for transverse expansion and distalization in maxilla and mandible

Maximum expansion	4 x ¹ / ₄ turn	Directional arrow	REF	Quantity
7.5 mm	= 0.8 mm	Plastic, pearl-blue	600-400-10	1 piece
7.5 mm	= 0.8 mm	Plastic, pearl-blue	600-400-30	10 pieces



Œ

🛥 11 mm 🛥





Standard expansion screws



Trapezoidal expansion screw

Material: Stainless steel

- with cone-shaped expansion screw holder
- skeleton design
- holes in body of screws for better retention in acrylic
- built-in stops prevent screws from coming apart

With expansion screw key straight, small - standard.

Indication: for transverse expansion of narrow maxillae and as activation screw for bimaxillary functional gnatho-orthopedic appliances

Maximum expansion	4 x ¹ / ₄ turn	Directional arrow	REF	Quantity
7.5 mm	= 0.8 mm	Plastic, neon yellow	600-310-30	10 pieces





Special expansion screws

Sectional screw Mini

Material: Stainless steel

• with wide expansion screw holder

skeleton design

• guide pins: U-shaped, straight

With expansion screw key straight, small – standard. Indication: for movement of individual teeth

Maximum expansion	4 x ¹ / ₄ turn	Directional arrow	REF	Quantity
4.0 mm	= 0.35 mm	printed, blue-yellow	600-502-10	1 piece
4.0 mm	= 0.35 mm	printed, blue-yellow	600-502-30	10 pieces
4.0 mm	= 0.35 mm	printed, blue-yellow	600-502-60	100 pieces



Œ

🛥 9,5 mm 🗕



Sectional screw Mini

Material: Stainless steel

 \bullet with \boldsymbol{wide} expansion screw holder

skeleton design

• guide pins: U-shaped, angulated facing down

With expansion screw key straight, small - standard.

Indication: for movement of individual teeth

Maximum expansion	4 x ¹ / ₄ turn	Directional arrow	REF	Quantity
4.0 mm	= 0.35 mm	printed, blue-yellow	600-503-10	1 piece
4.0 mm	= 0.35 mm	printed, blue-yellow	600-503-30	10 pieces
4.0 mm	= 0.35 mm	printed, blue-yellow	600-503-60	100 pieces



Œ

🛥 9,5 mm 🛥





Special expansion screws



Sectional screw Medium

Material: Stainless steel

- with cone-shaped expansion screw holder
- skeleton design
- guide pins: **straight**, with mushroom head retention
- holes in body of screws for better retention in acrylic
- built-in stops prevent screws from coming apart

With expansion screw key straight, small - standard.

Indication: for distalization and segmentation of appliances, Y plates

Maximum expansion	4 x ¹ / ₄ turn	Directional arrow	REF	Quantity
6.0 mm	= 0.4 mm	Plastic, neon yellow	600-500-10	1 piece
6.0 mm	= 0.4 mm	Plastic, neon yellow	600-500-30	10 pieces
6.0 mm	= 0.4 mm	Plastic, neon yellow	600-500-60	100 pieces

Œ







Sectional screw Medium

Material: Stainless steel

- with **cone-shaped** expansion screw holder
- skeleton design
- guide pins: U-shaped, angulated facing down
- holes in body of screws for better retention in acrylic

With expansion screw key straight, small - standard.

Indication: for distalization and segmentation of appliances, protrusion of an anterior segment

Maximum expansion	4 x ¹ / ₄ turn	Directional arrow REF		Quantity
6.0 mm	= 0.4 mm	Plastic, neon yellow	600-501-10	1 piece
6.0 mm	= 0.4 mm	Plastic, neon yellow	600-501-30	10 pieces
6.0 mm	= 0.4 mm	Plastic, neon yellow	600-501-60	100 pieces

Œ







Special expansion screws

Retraction screw Extra Mini

Material: Stainless steel

• with cone-shaped expansion screw holder

screw body: closed

• guide pins: U-shaped, straight

With expansion screw key straight, small - standard.

Indication: for space closing and movement of individual teeth

2.6 mm

Maximum retraction	4 x ¹ / ₄ turn	Directional arrow	REF	Quantity
3.0 mm	= 0.4 mm	printed, blue-yellow 600-602-30		10 pieces

Œ

🛥 13,5 mm —





Material: Stainless steel

• with **cone-shaped** expansion screw holder

- · screw body: closed
- guide pins: U-shaped, straight

With expansion screw key straight, small - standard.

Indication: for space closing and movement of individual teeth

Maximum retraction	4 x ¹ / ₄ turn	Directional arrow	REF	Quantity
2.5 mm	= 0.4 mm	printed, blue-yellow	600-601-30	10 pieces

Œ

🗕 13 mm 🗕











Special expansion screws



Retraction screw Medium

Material: Stainless steel

- with cone-shaped expansion screw holder
- · screw body: closed
- guide pins: U-shaped, straight

With expansion screw key straight, small - standard.

Indication: for space closing and movement of individual teeth

Maximum retraction	4 x ¹ / ₄ turn	Directional arrow	REF	Quantity
4.5 mm	= 0.4 mm	printed, blue-yellow	600-600-30	10 pieces
(6				

🛥 17 mm





Three dimensional screw acc. to Bertoni - three movements (Type A)

Material: Stainless steel

- strengthened guides
- three independently controlled movements
- same total expansion per segment

With expansion screw key straight, small - standard.

Indication: for combined transverse and protrusion movements with Y plates

Maximum expansion	4 x ¹ / ₄ turn	Directional arrow	Directional arrow REF	
4.0 mm/segment	= 0.35 mm/segment	printed, blue-yellow	602-605-10	1 piece







Special expansion screws

Three dimensional screw acc. to Bertoni - two movements (Type B)

Material: Stainless steel

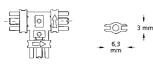
- strengthened guides
- two independently controlled movements (symmetrical transverse expansion)
- same total expansion per segment
- With expansion screw key straight, small standard.

Indication: for combined transverse and protrusion movements with Y plates

Maximum expansion	4 x ¹ / ₄ turn	Directional arrow	REF	Quantity
4.0 mm/segment	= 0.35 mm/segment	printed, blue-yellow	602-606-10	1 piece

Œ

- 16 mm



Three dimensional screw acc. to Steiner

Material: Stainless steel

- strengthened guides
- individually adjustable middle bar for adapting to different palatal vault curvatures
- two independently controlled movements (symmetrical transverse expansion)
- same total expansion per segment

With expansion screw key straight, small - standard.

Indication: for combined transverse and protrusion movements with Y plates

Maximum expansion	4 x ¹ / ₄ turn	Directional arrow REF		Quantity
4.0 mm/segment	= 0.35 mm/segment	printed, blue-yellow	602-604-10	1 piece











Special expansion screws



Fan-type expansion screw

Material: Stainless steel

- with wide expansion screw holder
- plate sections are opened fanwise

With expansion screw key straight, small - standard.

Indication: for maxillary anterior or posterior expansion

Maximum expansio	n 4 x ¹ / ₄ turn	Directional arrow REF		Quantity
7.0 mm	= 0.8 mm	printed, blue-yellow	606-600-00	1 piece
7.0 mm	= 0.8 mm	printed, blue-yellow	606-600-30	10 pieces

Œ

🛥 12 mm 🛥





Mandibular bow screw acc. to Müller

Material: Stainless steel

• with cone-shaped expansion screw holder

• minimal fan-type opening of the arch screw, according to the anterior arch

With expansion screw key straight, small - standard.

Indication: for transverse expansion of the mandibular anterior arch

Maximum expansion	4 x ¹ / ₄ turn	Directional arrow REF		Quantity
5.0 mm	= 0.8 mm	Plastic, neon yellow	606-701-00	1 piece
5.0 mm	= 0.8 mm	Plastic, neon yellow	606-701-30	10 pieces







Special expansion screws

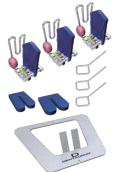
Flexible forward thrust double plate system acc. to Schaneng

Material: Stainless steel

- flexibility of the intermaxillary element
- screws with guide ridge for forward thrust double plate. Double loop, wax coated

With expansion screw key straight, small – standard. Indication: for treatment of Angle Class II/1 (distoclusion). for advancement of the mandible

REF 600-000-00	1 assortment	
CE	Contents:	
3 x Screws with guide ridge f forward thrust double pla		
1 x Adapter, narrow	REF 600-003-00	
1 x Adapter, wide	REF 600-004-00	
1 x Locating template	REF 600-005-00	



Guide ridge for flexible forward thrust double plate system acc. to Schaneng

With double loop, wax coated.

Material: stainless steel

Length of guide ridge: 14.0 mm

Version	REF	Quantity	REF	Quantity
with palatal expansion screw	600-001-00	1 piece	600-001-30	10 pieces
without palatal expansion screw	600-002-00	1 piece	600-002-30	10 pieces

Œ




Guide ridge adapter for flexible forward thrust double plate system acc. to Schaneng

To produce the diagonal level in the mandibular.

Adapter	Width	REF	Quantity
narrow	14.0 mm	600-003-00	10 pieces
wide	18.0 mm	600-004-00	10 pieces

Locating template acc. to Schaneng

The locating template supplied with the system ensures that the guide ridge slides properly on the lingual plate at a 60° angle. Material: stainless steel





Special expansion screws



Expansion screw for split activator

Material: Stainless steel

- with cone-shaped expansion screw holder
- strengthened guides

With expansion screw key straight, small - standard.

Indication: for separate expansion of maxilla and mandible

Maximum expansion	4 x ¹ / ₄ turn	Directional arrow	REF	Quantity
7.0 mm	= 0.8 mm	printed, blue-yellow	600-610-00	1 piece
7.0 mm	= 0.8 mm	printed, blue-yellow	600-610-30	10 pieces

Œ

- 14,5 mm --



Expansion screw for progenia activator acc. to Weise

Material: Stainless steel

- without expansion screw holder
- for fabricating horizontally split activators, which allow connection and shifting of both split planes
- ${\ensuremath{\bullet}}$ stable connection of the maxillary plate with the mandibular plate using a strong U-shaped bar

With expansion screw key straight, small - standard.

Indication: for the treatment of Angle Class III (progenia), for distal shifting of the mandible

Maximum expansion	4 x ¹ / ₄ turn	Directional arrow	REF	Quantity
5.0 mm	= 0.9 mm	printed, blue-yellow	603-000-00	1 piece

Œ





Special expansion screws

Piston spring screws assortment

Material: Stainless steel

- delicate design
- constant, elastic and easily controllable pressure on the tooth to be moved
- a protrusion of up to 7 mm can be attained according to the progress of treatment using three different lengths of screws (4 / 6 / 8 mm)

Indication: for movement of individual teeth

4 x ¹/₄ turn = 0.35 mm



Piston spring screw Material: Stainless steel

delicate design

· constant, elastic and easily controllable pressure on the tooth to be moved

Indication: for movement of individual teeth

Length	4 x ¹ / ₄ turn	REF	Quantity
4.0 mm	= 0.35 mm	609-004-00	10 pieces
6.0 mm	= 0.35 mm	609-006-00	10 pieces
8.0 mm	= 0.35 mm	609-008-00	10 pieces

CE

Positioning screw

For piston spring screw.

To position the piston spring screw into the acrylic. Material: stainless steel

iviateriai. stairiless stee

Length	REF	Quantity
12.0 mm	609-100-00	10 pieces

Serrated housing nut

For piston spring screw.

To position into acrylic or to weld onto wire elements. Material: stainless steel

Length	REF	Quantity
3.0 mm	609-200-30	10 pieces

Œ

REF 609-500-00	1 assortment		
E		Contents	
10 x Piston spring screws, leng	gth 4 mm	REF 609-004-00	
10 x Piston spring screws, leng	gth 6 mm	REF 609-006-00	
10 x Piston spring screws, leng	gth 8 mm	REF 609-008-00	
10 x Positioning screws		REF 609-100-00	
10 x Serrated housing nuts		REF 609-200-30	
1 x Reamer		REF 609-300-00	
1 x Screwdriver		REF 609-400-00	









Special expansion screws



Reamer

For piston spring screw. Material: stainless steel

Screwdriver For piston spring screw. To activate the piston spring screws. Material: stainless steel REF 609-300-00 1 piece

REF 609-400-00 1 piece

Variety expansion screws

Variety click Mini – 8

Monoguided special expansion screw with click feature to prevent unwanted reversing. Primarily for treatment of malocclusions in the mandible using fixed appliances, e.g. for distalization, mesialization or for space closure by moving individual teeth. Also for early palatal expansion.

• optimal screw locking during the active treatment phase

• small dimensions with maximum expansion

- \bullet reliable activation/deactivation of the screw with clearly perceptible click after a $^{1}\!/_{\!_{4}}$ turn
- · break resistant retention legs and stable guidance throughout the entire expansion

 permanently laser marked arrow on the body of the screw indicates the opening direction and max. expansion Pack (1 piece) with 1 safety key, pack (10 pieces) with 10 safety keys.

Assembly dimension: 12.9 mm

Screw body: 9.6 mm

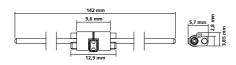
Maximum expansion: 8.0 mm

4 x ¹/₄ turn = 0.8 mm

Material: stainless steel

Retention legs	REF	Quantity	REF	Quantity
without	602-836-12	1 piece	602-836-32	10 pieces
straight	602-836-10	1 piece	602-836-30	10 pieces

CE 0483



Variety click SP (small palate) Mini – 8

Monoguided special expansion screw with click feature to prevent unwanted reversing. For the fixed appliance technique. Can be widely used in the upper and lower jaw, for distalization, mesialization of posterior teeth, or for space closure by moving individual teeth. Also for early palatal expansion.

optimal screw locking during the active treatment phase

- · especially suitable for very narrow jaws
- · retention legs can be bent very close to the screw body
- small dimensions with maximum expansion
- reliable activation/deactivation of the screw with clearly perceptible click after a 1/4 turn
- · break resistant retention legs and stable guidance throughout the entire expansion

· permanently laser marked arrow on the body of the screw indicates the opening direction and max. expansion

Pack (1 piece) with 1 safety key, pack (10 pieces) with 10 safety keys.

Assembly dimension: 12.9 mm

Screw body: 9.6 mm

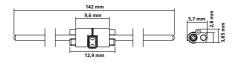
Maximum expansion: 8.0 mm

4 x ¹/₄ turn = 0.8 mm

Material: stainless steel

Retention legs	REF	Quantity	REF	Quantity
without	602-838-12	1 piece	602-838-32	10 pieces
straight	602-838-10	1 piece	602-838-30	10 pieces

CE 0483











Variety expansion screws



Variety click Maxi – 12

Monoguided special expansion screw with click feature to prevent unwanted reversing. Primarily for treatment of malocclusions in the mandible using fixed appliances, e.g. for distalization, mesialization or for space closure by moving individual teeth. Also for early palatal expansion.

- · optimal screw locking during the active treatment phase
- small dimensions with maximum expansion
- \bullet reliable activation/deactivation of the screw with clearly perceptible click after a $^{1}\!/_{4}$ turn
- break resistant retention legs and stable guidance throughout the entire expansion

 permanently laser marked arrow on the body of the screw indicates the opening direction and max. expansion Pack (1 piece) with 1 safety key, pack (10 pieces) with 10 safety keys.

Assembly dimension: 17.2 mm

Screw body: 9.6 mm

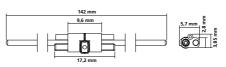
Maximum expansion: 12.0 mm

4 x ¹/₄ turn = 0.8 mm Material: stainless steel

NEW

Retention legs	REF	Quantity	REF	Quantity
without	602-837-12	1 piece	602-837-32	10 pieces
straight	602-837-10	1 piece	602-837-30	10 pieces

€€ 0483





Variety click SP (small palate) Maxi – 12

Monoguided special expansion screw with click feature to prevent unwanted reversing. For treatment of malocclusions in the mandible using fixed appliances, e.g. for distalization, mesialization or for space closure by moving individual teeth. Also for early palatal expansion.

- optimal screw locking during the active treatment phase
- · especially suitable for very narrow jaws
- retention legs can be bent very close to the screw body
- small dimensions with maximum expansion
- reliable activation/deactivation of the screw with clearly perceptible click after a ¹/₄ turn
- break resistant retention legs and stable guidance throughout the entire expansion

• permanently laser marked arrow on the body of the screw indicates the opening direction and max. expansion Pack (1 piece) with 1 safety key, pack (10 pieces) with 10 safety keys.

Assembly dimension: 17.2 mm

Screw body: 9.6 mm

Maximum expansion: 12.0 mm

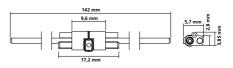
4 x ¹/₄ turn = 0.8 mm

Material: stainless steel



Retention legs	REF	Quantity	REF	Quantity
without	602-839-12	1 piece	602-839-32	10 pieces
straight	602-839-10	1 piece	602-839-30	10 pieces

€ 0483



Variety expansion screws

Variety Mini - 8

Monoguided special expansion screw. Primarily for treatment of malocclusions in the mandible using fixed appliances, e.g. for distalization, mesialization or for space closure by moving individual teeth. Also for early palatal expansion.

- small dimensions with maximum expansion
- · break resistant retention legs and stable guidance throughout the entire expansion
- · the integrated spindle friction prevents unwanted reversing
- permanently laser marked arrow on the body of the screw indicates the opening direction and max. expansion

screw can be tied down once desired expansion has been reached

Pack (1 piece) with 1 safety key, pack (10 pieces) with 10 safety keys.

Assembly dimension: 12.9 mm

Screw body: 9.6 mm

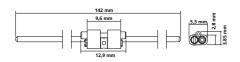
Maximum expansion: 8.0 mm

4 x ¹/₄ turn = 0.8 mm

Material: stainless steel

Retention legs	REF	Quantity	REF	Quantity
without	602-815-12	1 piece	602-815-32	10 pieces
straight	602-815-10	1 piece	602-815-30	10 pieces

€ 0483



Variety SP (small palate) Mini – 8

Monoguided special expansion screw. For treatment of malocclusions in the mandible using fixed appliances, e.g. for distalization, mesialization or for space closure by moving individual teeth. Also for early palatal expansion.

- especially suitable for very narrow jaws
- · retention legs can be bent very close to the screw body
- small dimensions with maximum expansion
- · break resistant retention legs and stable guidance throughout the entire expansion
- the integrated spindle friction prevents unwanted reversing
- permanently laser marked arrow on the body of the screw indicates the opening direction and max. expansion

• screw can be tied down once desired expansion has been reached

Pack (1 piece) with 1 safety key, pack (10 pieces) with 10 safety keys.

Assembly dimension: 12.9 mm

Screw body: 9.6 mm

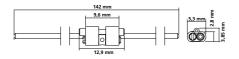
Maximum expansion: 8.0 mm

4 x ¹/₄ turn = 0.8 mm

Material: stainless steel

Retention legs	REF	Quantity	REF	Quantity
without	602-819-12	1 piece	602-819-32	10 pieces
straight	602-819-10	1 piece	602-819-30	10 pieces

€ 0483









NEW

Variety expansion screws



Variety Maxi - 12

Monoguided special expansion screw. Primarily for treatment of malocclusions in the mandible using fixed appliances, e.g. for distalization, mesialization or for space closure by moving individual teeth. Also for early palatal expansion.

- small dimensions with maximum expansion
- break resistant retention legs and stable guidance throughout the entire expansion
- · the integrated spindle friction prevents unwanted reversing
- permanently laser marked arrow on the body of the screw indicates the opening direction and max. expansion
 screw can be tied down once desired expansion has been reached
- Pack (1 piece) with 1 safety key, pack (10 pieces) with 10 safety keys.
- Assembly dimension: 14.9 mm

Screw body: 9.6 mm

Maximum expansion: 12.0 mm

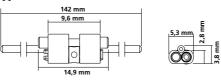
 $4 \times \frac{1}{4} turn = 0.8 mm$

Material: stainless steel



Retention legs	REF	Quantity	REF	Quantity
without	602-806-12	1 piece	602-806-32	10 pieces
straight	602-806-10	1 piece	602-806-30	10 pieces







Variety SP (small palate) Maxi – 12

Monoguided special expansion screw. For treatment of malocclusions in the mandible using fixed appliances, e.g. for distalization, mesialization or for space closure by moving individual teeth. Also for early palatal expansion.

- especially suitable for very narrow jaws
- retention legs can be bent very close to the screw body
- small dimensions with maximum expansion
- break resistant retention legs and stable guidance throughout the entire expansion
- the integrated spindle friction prevents unwanted reversing
- permanently laser marked arrow on the body of the screw indicates the opening direction
- screw can be tied down once desired expansion has been reached

Pack (1 piece) with 1 safety key, pack (10 pieces) with 10 safety keys.

Assembly dimension: 14.9 mm

Screw body: 9.6 mm

Maximum expansion: 12.0 mm

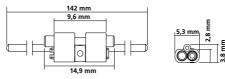
4 x ¹/₄ turn = 0.8 mm

Material: stainless steel



Retention legs	REF	Quantity	REF	Quantity
without	602-809-12	1 piece	602-809-32	10 pieces
straight	602-809-10	1 piece	602-809-30	10 pieces

(€ 0483



RPE screws

Titan hyrax® Maxi – 12

RPE screw of titanium

For rapid palatal expansion by means of fixed appliances.

The screw is anchored to the teeth using cast titanium and laser-welded cap splints or alternatively

using acrylic cap splints fabricated from Orthocryl® acrylic.

Pack (1 piece) with 1 safety key, pack (10 pieces) with 10 safety keys.

Screw body: 14.4 mm

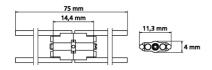
Maximum expansion: 12.0 mm

 $4 \text{ x} ^{1}\text{/}_{4} \text{ turn} = 0.8 \text{ mm}$

Material: titanium

Retention legs	REF	Quantity	REF	Quantity
without	602-810-12	1 piece	602-810-32	10 pieces
straight	602-810-10	1 piece	602-810-30	10 pieces





rematitan® straight wire

Titanium grade 1 Norm: DIN 17850 For laser welding.

Recommended as reinforcing wire for fixed titanium RPE appliances (Titan hyrax® Maxi - 12).

Ø	Length	REF	Quantity
1.00 mm / 39	each 100 mm	528-041-00	10 pieces
1.20 mm / 47	each 100 mm	528-042-00	10 pieces

€ 0483









RPE screws



hyrax[®] click Mini – 7

RPE screw with click feature to prevent unwanted reversing

For effective and reliable rapid palatal expansion by means of fixed appliances.

- · optimal screw locking during the active treatment phase
- built-in stops prevent the screws from coming apart once maximum expansion has been obtained
- reliable activation/deactivation of the screw with clearly perceptible click after a 1/4 turn
- no accidental reversing when pulling out safety key during activation
- minimal dimensions with maximum expansion range

• permanently laser marked arrow on the body of the screw indicates the opening direction and max. expansion Pack (1 piece) with 1 safety key, pack (10 pieces) with 10 safety keys.

Screw body: 9.8 mm

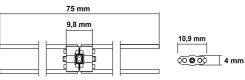
Maximum expansion: 7.0 mm

 $4 \times \frac{1}{4} \text{ turn} = 0.8 \text{ mm}$

Material: stainless steel

Retention legs	REF	Quantity	REF	Quantity
without	602-830-12	1 piece	602-830-32	10 pieces
straight	602-830-10	1 piece	602-830-30	10 pieces
angulated	602-831-10	1 piece	602-831-30	10 pieces





hyrax[®] click Medium – 10

RPE screw with click feature to prevent unwanted reversing

For effective and reliable rapid palatal expansion by means of fixed appliances.

- optimal screw locking during the active treatment phase
- built-in stops prevent the screws from coming apart once maximum expansion has been obtained
- reliable activation/deactivation of the screw with clearly perceptible click after a 1/4 turn
- no accidental reversing when pulling out safety key during activation
- minimal dimensions with maximum expansion range
- permanently laser marked arrow on the body of the screw indicates the opening direction and max. expansion Pack (1 piece) with 1 safety key, pack (10 pieces) with 10 safety keys.

Screw body: 12.8 mm

Maximum expansion: 10.0 mm

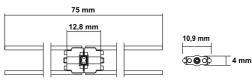
4 x ¹/₄ turn = 0.8 mm

Material: stainless steel



Retention legs	REF	Quantity	REF	Quantity
without	602-832-12	1 piece	602-832-32	10 pieces
straight	602-832-10	1 piece	602-832-30	10 pieces
angulated	602-833-10	1 piece	602-833-30	10 pieces

(€ 0483



RPE screws

hyrax[®] click Maxi – 12

RPE screw with click feature to prevent unwanted reversing

For effective and reliable rapid palatal expansion by means of fixed appliances.

· optimal screw locking during the active treatment phase

- built-in stops prevent the screws from coming apart once maximum expansion has been obtained
- reliable activation/deactivation of the screw with clearly perceptible click after a 1/4 turn
- no accidental reversing when pulling out safety key during activation
- minimal dimensions with maximum expansion range

• permanently laser marked arrow on the body of the screw indicates the opening direction and max. expansion Pack (1 piece) with 1 safety key, pack (10 pieces) with 10 safety keys.

Screw body: 14.8 mm

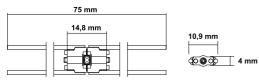
Maximum expansion: 12.0 mm

 $4 \times \frac{1}{4} \text{ turn} = 0.8 \text{ mm}$

Material: stainless steel

Retention legs	REF	Quantity	REF	Quantity
without	602-834-12	1 piece	602-834-32	10 pieces
straight	602-834-10	1 piece	602-834-30	10 pieces
angulated	602-835-10	1 piece	602-835-30	10 pieces

€ 0483





RPE screws



hyrax® Mini – 7

RPE screw

For rapid palatal expansion by means of fixed appliances.

- built-in stops prevent the screws from coming apart once maximum expansion has been obtained
- small dimensions with maximum expansion
- break resistant retention legs, stable guidance throughout complete expansion
- · the integrated spindle friction prevents unwanted reversing
- permanently laser marked arrow on the body of the screw indicates the opening direction and max. expansion
- screw can be tied down once desired expansion has been reached
- Pack (1 piece) with 1 safety key, pack (10 pieces) with 10 safety keys.
- Screw body: 9.4 mm

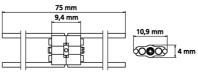
Maximum expansion: 7.0 mm

 $4 \times \frac{1}{4} \text{ turn} = 0.8 \text{ mm}$

Material: stainless steel

Retention legs	REF	Quantity	REF	Quantity
without	602-800-12	1 piece	602-800-32	10 pieces
straight	602-800-10	1 piece	602-800-30	10 pieces
angulated	602-801-10	1 piece	602-801-30	10 pieces





hyrax[®] Medium – 10 RPE screw

For rapid palatal expansion by means of fixed appliances.

- built-in stops prevent the screws from coming apart once maximum expansion has been obtained
 - small dimensions with maximum expansion
- break resistant retention legs, stable guidance throughout complete expansion
- offset body for earliest possible angling of the retention legs
- the integrated spindle friction prevents unwanted reversing
- permanently laser marked arrow on the body of the screw indicates the opening direction and max. expansion
 screw can be tied down once desired expansion has been reached

Pack (1 piece) with 1 safety key, pack (10 pieces) with 10 safety keys.

Screw body: 12.4 mm

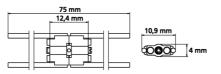
Maximum expansion: 10.0 mm

4 x ¹/₄ turn = 0.8 mm

Material: stainless steel

Retention legs	REF	Quantity	REF	Quantity
without	602-808-12	1 piece	602-808-32	10 pieces
straight	602-808-10	1 piece	602-808-30	10 pieces
angulated	602-840-10	1 piece	602-840-30	10 pieces

(€ 0483





RPE screws

hyrax® Maxi – 12

RPE screw

For rapid palatal expansion by means of fixed appliances.

• the retention legs can be angled near to the screw body

- built-in stops prevent the screws from coming apart once maximum expansion has been obtained
- break resistant retention legs, stable guidance throughout complete expansion
- · offset body for earliest possible angling of the retention legs
- the integrated spindle friction prevents unwanted reversing
- permanently laser marked arrow on the body of the screw indicates the opening direction and max. expansion
- screw can be tied down once desired expansion has been reached

Pack (1 piece) with 1 safety key, pack (10 pieces) with 10 safety keys.

Screw body: 14.4 mm

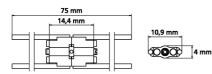
Maximum expansion: 12.0 mm

 $4 \text{ x} ^{1}/_{4} \text{ turn} = 0.8 \text{ mm}$

Material: stainless steel

Retention legs	REF	Quantity	REF	Quantity
without	602-811-12	1 piece	602-811-32	10 pieces
straight	602-811-10	1 piece	602-811-30	10 pieces
angulated	602-812-10	1 piece	602-812-30	10 pieces









Accessories



Arrow to indicate the opening direction

For expansion screws.

Color	REF	Quantity
yellow	611-130-00	50 pieces
white	611-131-00	50 pieces
pearl-blue	611-132-00	50 pieces

Œ

Safety key

in fixed appliances.



Universal bending key

Easy bending of the retention legs of all hyrax® and Variety screws without using any additional pliers (leverage principle). Material: stainless steel

Can be used with all Dentaurum hyrax $^{\!\!\!\otimes}$ and Variety screws. For safe intra-oral activation of the expansion screws

REF 611-120-01	10 pieces
CE	

1 piece

1 piece

10 pieces

100 pieces

1 piece

REF 611-122-00

REF 611-115-00

REF 611-115-30

REF 611-115-60

REF 611-116-00

Expansion screw key straight, small – standard Can be used with all Dentaurum expansion screws.

To activate all expansion screws. To activate all expansion screws in removable appliances (Outside of the mouth). Material: stainless steel

	allin	
	and the second	

Expansion screw key large – with elongated handle

Can be used with all Dentaurum expansion screws. To activate all expansion screws in removable appliances (Outside of the mouth). Material: stainless steel

4 1
1 set



Expansion screw sample kit Includes a selection of expansion screws from Dentaurum's large range of expansion screws. Filled with 27 expansion screws that are also available separately, 2 expansion screw keys and 1 universal bending key. 1 set = 30 pieces.

Accessories

Wedge gauge

For checking the gap width on palatal expanders.

REF 043-720-00 1 piece



